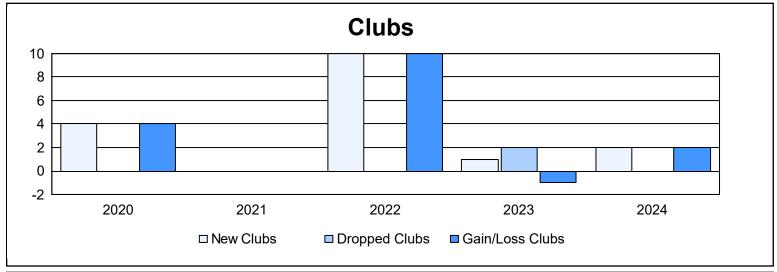
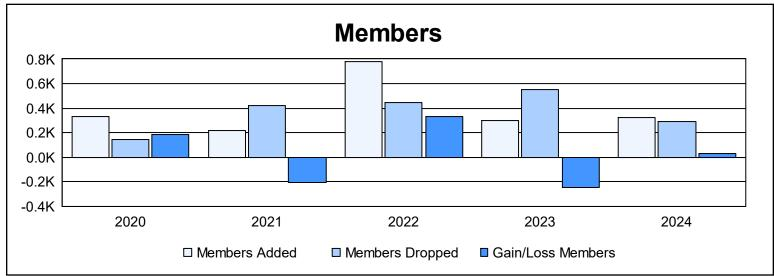
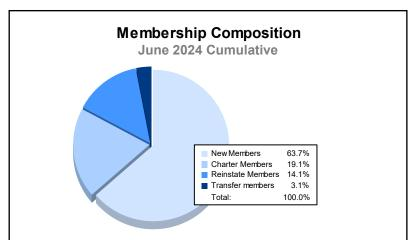
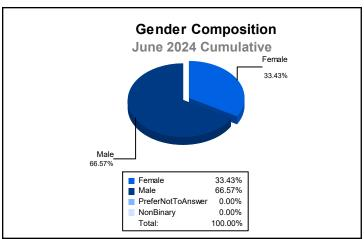
District 300D 1 As of June 2024 Cumulative

Year	New Clubs	Dropped Clubs	Gain/ Loss Clubs	New Members	Charter Members	Reinstate Members	Transfer Members	Total Member Added	Total Members Dropped	Gain/ Loss Members
2019-2020	4	0	4	169	136	8	15	328	141	187
2020-2021	0	0	0	199	2	12	3	216	423	-207
2021-2022	10	0	10	408	297	67	7	779	447	332
2022-2023	1	2	-1	146	69	71	13	299	548	-249
2023-2024	2	0	2	204	61	45	10	320	289	31
Average	3	0	3	225	113	41	10	388	370	19









MBR0065 Page 2 of 2 9/11/2024 1:38:01PM